Local Government Transportation and Road Revenue Overview

Brian Worley, County Road Program Director, AOC Jim McCauley, Legislative Director, LOC Rob Inerfeld, AICP, Transportation Planning Manager, City of Eugene

Road User Fee Task Force (RUFTF) - Local Government Revenue Options Workshop June 27, 2024





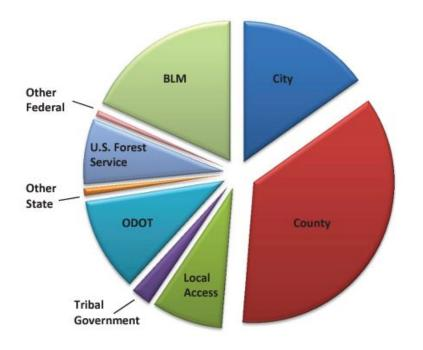
Local Transportation and Road Revenue Overview


- Revenue Overview
 State
 - Federal
 - \circ Local



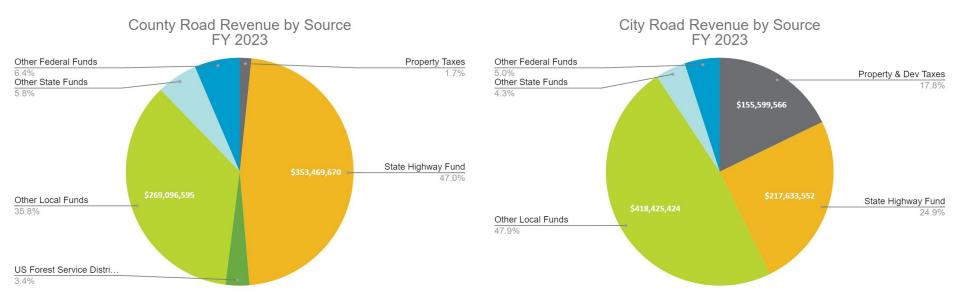
Shared Transportation System

- State (7,980 road miles)
- City (11,355 road miles)
- **County** (26,744 road miles, 5,954 Local Access)
- Federal (25,374 road miles)

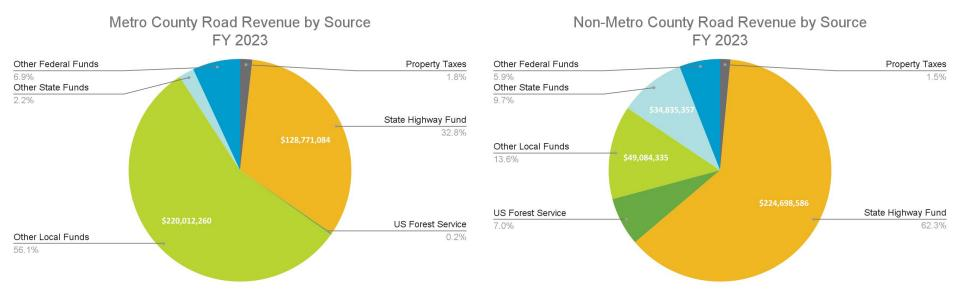




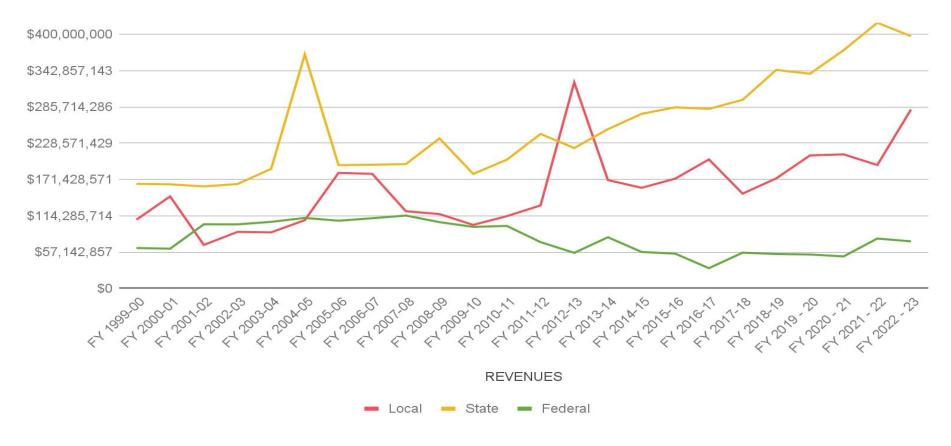
County and City Revenue Comparison



County Revenue Comparison Metro Region



Oregon County Road Funds Revenue History

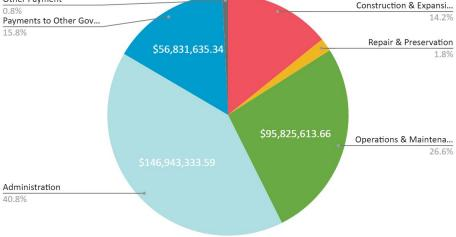


County and City Expenditure Comparison

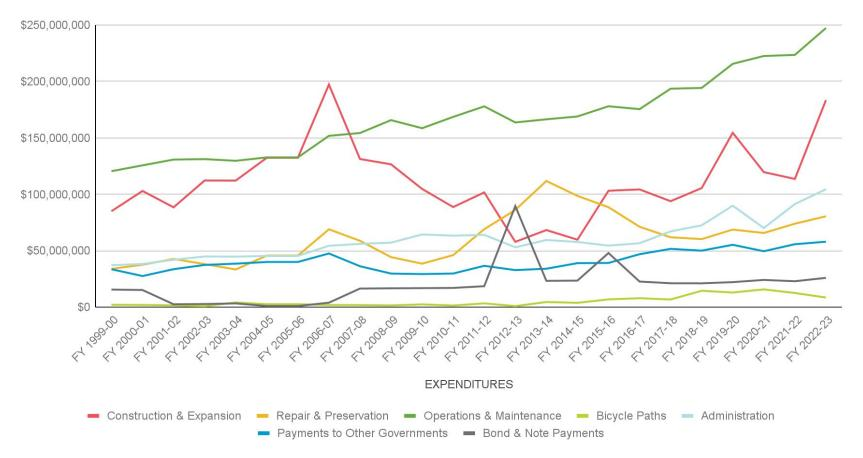


Oregon County Road Expenditures by Type

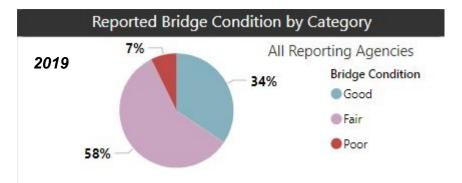
Oregon City Road Expenditures by Type FY 2023

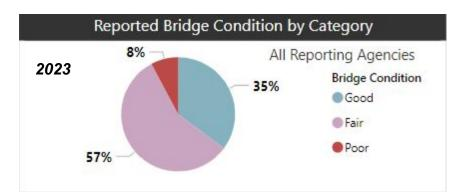


Oregon County Road Funds Expenditure History

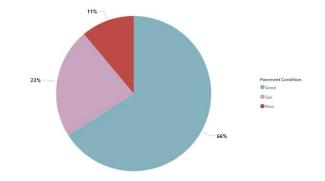


County-City Bridge and Pavement Condition

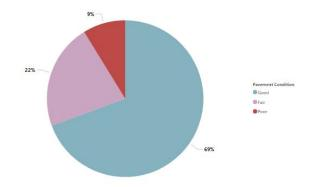




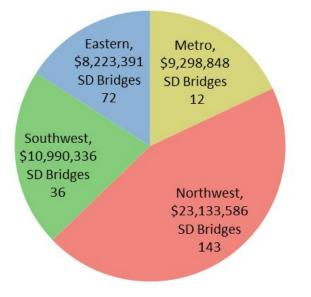
2019 Pavement Condition

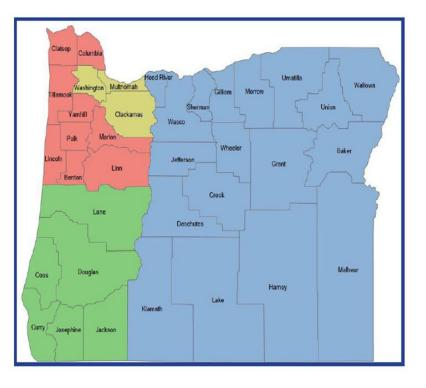


2023 Pavement Condition



Oregon County Structurally Deficient Bridge Replacement Needs for the next Five Years







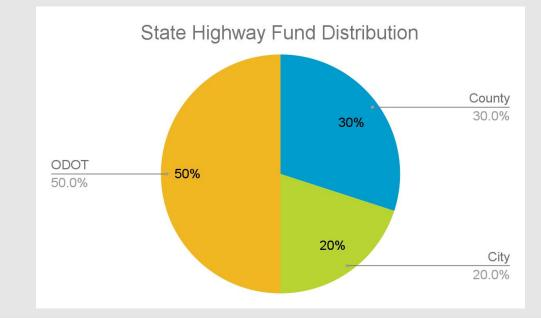
State Highway Fund

State Highway Fund

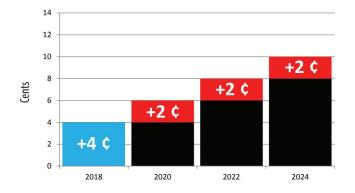
Priority:

Protect and expand current revenue sources—gas tax, motor carrier, DMV fees—to support maintenance, operations, preservation, and system improvements of the shared transportation system

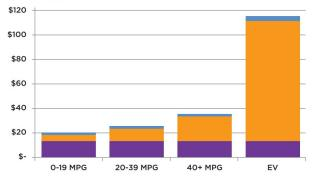
- Priority: Maintain the 50/30/20 formula
- Priority: Commensurate increase of small county allotment funds
- Focus Areas: Safety, pavement preservation, deferred maintenance, bridges, ADA, fish passage, and natural disaster and climate resilience



House Bill 2017: "Keep Oregon Moving"



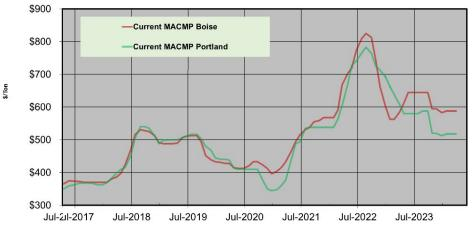
Light registration and title fees stepped and tiered Passenger registration annual increase (current rate \$43) 2018 2020 2022



\$1 B in new revenue to counties over 10 years

Less than 50% county identified revenue needs in 2017







Wheeler County

Population: 1,436 Area: 1,715 mi² Road Miles: 263 Bridges: 6 SHF: \$805 K (\$614 K Small Co) SRS: \$382 K STBG \$179 K

Multnomah County

Population: 810,242 Area: 466 mi² Road Miles: 279 Bridges: 36 SHF: \$53 M SRS: \$123 K STBG: \$258 K **State Highway Fund for Local Governments** State FY 2023-2024 Forecast

30% Counties - \$350.8 million total

Distributed to 36 counties based on:

AND

Small County Allotment (\$5.75 million):



えええく 5,000

20% Cities - \$241.5 million total

Distributed to 241 cities based on:

AND

Small City Fund Program (\$5.00 million):

 $\dot{\mathbf{x}}$ $\dot{\mathbf{x}}$ $\dot{\mathbf{x}}$

State Grants and... Other Funding (Multimodal and Off-Highway)



Safe Routes to School (SRTS) Infrastructure Grants



Transportation and Growth Management (TGM) Grants



Connect Oregon Grants



Community Paths Program & Recreational Trails Program (RTP) Grants



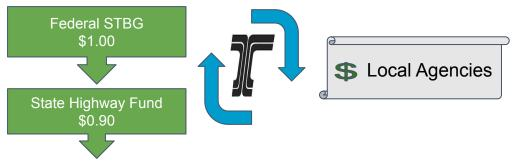
Federal Surface Transportation Program

Federal Planning, Project Delivery, and Fund Exchange

ODOT Local Agency Certification Program

 5 Counties, 5 Cities, 2 MPOs, 4 Pending Applicants

• ODOT State Fund Exchange Program



HB 2101 (2023) Created New \$35 M State Program

ODOT State Funded Local Projects (SFLP)

Local Bridge and Safety Projects (ARTS)

Transportation Management Areas (TMAs), +200,000 pop.

Metropolitan Planning Organizations (MPOs), +50,000 pop.



BIPARTISAN INFRASTRUCTURE LAW: TRACKING COUNTY INVESTMENTS

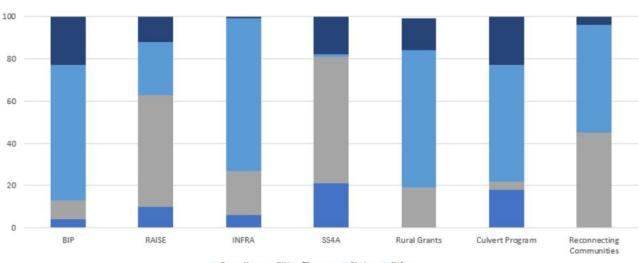
120



AWARD BREAKDOWN BY ELIGIBLE ENTITY

DISCRETIONARY BIL FUNDING STREAMS DISPROPRTIONATLEY FAVOR CITY AND STATE APPLICANTS DESPITE COUNTY RESPONSIBILITIES.

Counties received just 8 percent of discretionary funding under the selection of programs in FY 2022.

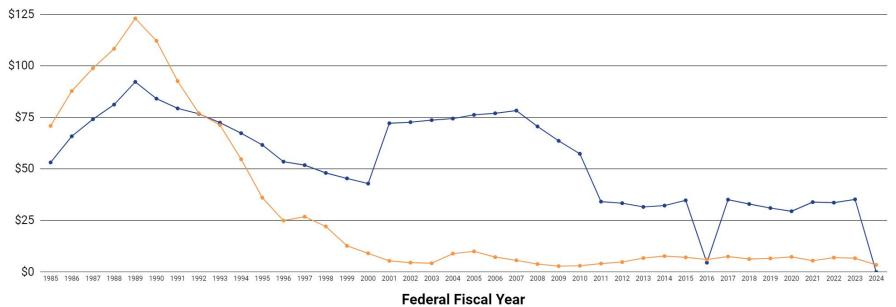


■ Counties ■ Cities/Towns ■ State ■ Other

Source: NACo analysis of FY 2022 USDOT discretionary award funding announcements

USFS Timber Receipts & Secure Rural Schools (SRS) Act

SRS USFS Payments to County Road Funds




• Payment if Based on Secure Rural Schools • Payment if Based on Timber Receipts



Local Funding

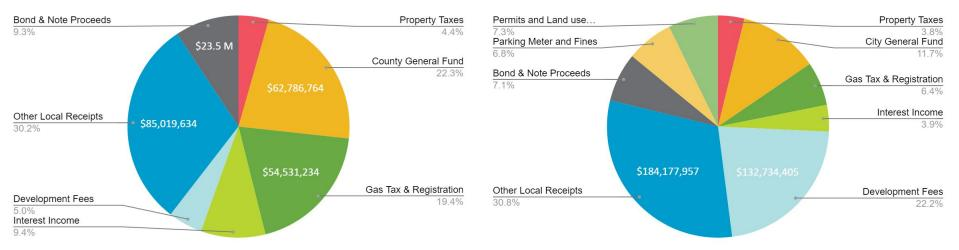






County and City Local Revenue Comparison

County Road Funds by Local Government Revenue Source FY 2023



City Road Local Government Revenue by Source FY 2023

Local Funding

Priority: Protect and expand local revenue options

Lift current preemptions and refrain from imposing new preemptions

User Fees:	Local Gas Tax Local Vehicle Registration Fee (VRF) Transient Lodging Tax (TLT) Transportation Utility Fees (TUF) Parking Meter and Fines Franchise Fees Sales Tax
Development Fees:	System Development Charges (SDC) Traffic Impact Fee / Transportation Development Tax
Property Tax:	Local Option Ad Valorem Tax Levy for Roads* *Prohibition against using county property tax for roads that has not been specifically levied for that purpose (ORS 368.705(3))
Bonding:	Bonded Indebtedness for Local Roads Local Road Bonding Act
Districts:	Road and Service Districts Intergovernmental Entity for Transportation Facilities Local Improvement District (LID)



AOC: oregoncounties.org

LOC: orcities.org

Brian Worley County Road Program Director, AOC <u>bworley@oregoncounties.org</u>

Jim McCauley Legislative Director, LOC jmccauley@orcities.org **Rob Inerfeld, AICP** Transportation Planning Manager City of Eugene rinerfeld@eugene-or.gov