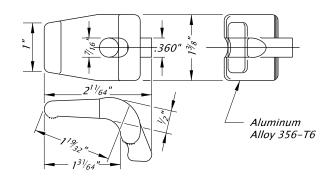
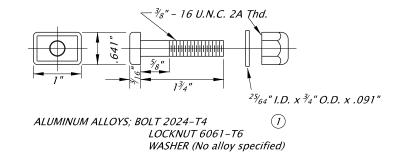


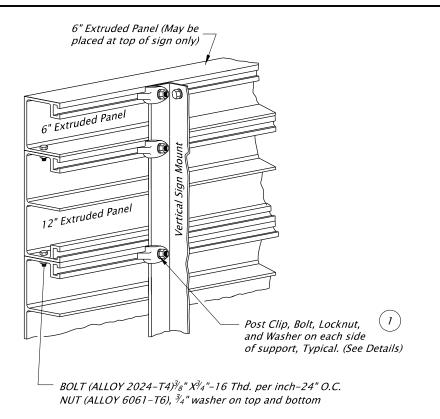
SIGN PANELS & DETAILS



POST CLIP DETAIL



POST CLIP BOLT, NUT, & WASHER DETAIL

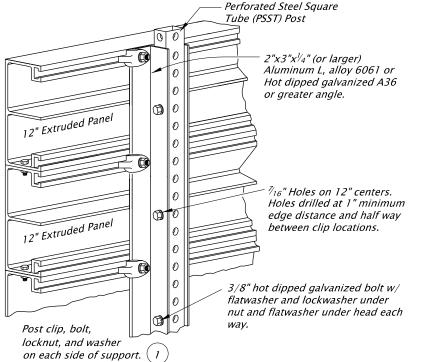


SIGN PANELS ON METAL STRUCTURES No Scale

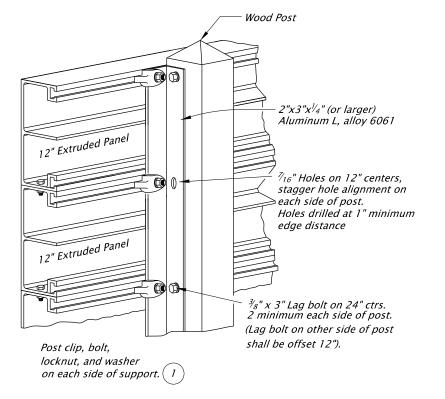
The locking feature of the nut shall be a nylon insert.

Perforated Steel Square
Tube (PSST) Post

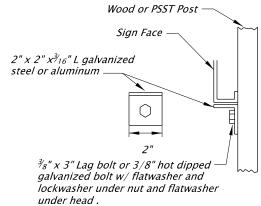
1) Note:



SIGN PANELS ON PERFORATED STEEL SQUARE TUBE (PSST) POSTS No Scale



SIGN PANELS ON WOOD POSTS No Scale



SIGN SUPPORT BRACKET DETAIL

1 Required per post

The selection and use of this Standard Drawing, while designed in accordance with generally accepted engineering principles and practices, is the sole responsibility of the user and should not be used without first consulting a Registered Professional Engineer.

All materials shall be in accordance with the current Oregon Standard Specifications.

OREGON STANDARD DRAWINGS

EXTRUDED ALUMINUM PANELS

2021

E REVISION DESCRIPTION

SDR DATE_ 06-JAN-2017 TM675

CALC. BOOK NO. -